Full Length Research Paper

## Ethnobotanical and floristical study of Alstonia boonei De Wild. (Apocynaceae) in the Makokou region, Ogoué-Ivindo province, Gabon

Jean Lagarde Betti<sup>1</sup>, Olga Diane Yongo<sup>2</sup>, Diosdado Obiang Mbomio<sup>3</sup>, Donald Midoko Iponga<sup>4</sup>, Alfred Ngoye<sup>4</sup>

<sup>1</sup>Department of Botany, Faculty of Sciences, University of Douala, Cameroon, BP 24 157 Douala. <sup>2</sup>Faculty of Sciences, University of Bangui, ,BP 908, Avenue des Martyrs, Bangui, Central African Republic. <sup>3</sup>INDEFOR, APDO 207, Bata, Equatorial Guinea.

<sup>4</sup>Institut des Recherches en Ecologie Tropicale (IRET), Centre National de la Recherche Scientifique et Technologique (CENAREST), BP: 13 354 – Libreville, Gabon

Accepted 18 February, 2013

An ethnobotanical survey was conducted between May and August 2011 in the Makokou region, Ogooué lvindo province of Gabon. The survey aimed at identifying medicinal plants used by villagers in the popular pharmacopoeia. Inventories were conducted in one village (Minkouala) in the same region, with the aim to assess the abundance of medicinal plants in the surrounding forest. A total of 38 informants distributed in four ethnic groups prescribed recipes with *Alstonia boonei* (Apocynaceae) in the treatment of 14 ailments (diseases, symptoms or physiological effects). Malaria or fever (50.63% of citations), intestinal worms (19%) and wounds (07.6%) appear to be the most cited ailments. There are ailments such as malaria, fever, or stomach disorder of which the pharmacological activity of *A. boonei* is almost established in the litterature. The management inventory was conducted in the 5 000 ha of the production forest delimitated in the Minkouala village, with a sampling intensity of 0.5%. Ten trees of *A. boonei* were inventoried, which gived a density of 0.4 stems/ha. The stock and the biomass of the stem barks of *A. boonei* were estimated based on paramaters developed with similar studies conducted in other African countries. The exploitable stock of *A. boonei* for the Minkouala village is 1 400 trees, while the the total biomass of the fresh barks to harvest in a sustainable manner is 70 000 kg, or 14 000 kg of fresh bark per year.

**Key words:** *Alstonia boonei*, popular pharmacopoeia, Makokou region, management inventories, stock, biomass, Malaria, ACP-FORENET.

## INTRODUCTION

No person ignores the primordial role of medicinal plants in the traditional medicine. They are the main component of traditional medicine and they are the source of many pharmaceutical products. Today, despite the many advances in modern medicine, there is a marked revival of interest with respect to medicine and traditional pharmacopoeia. Traditional medicinal plants have several advantages; they are affordable, easily accessible (Al-Adroey et al., 2010). The inventory of medicinal plants remains an important task, regarding the place that they continue to occupy in the health of many people. Ethnobotanical way has been recognised as the most efficient approach which leads to the development of drugs from medicinal plants (Balick, 1990; Cotton, 1996; King and Tempesta, 1994).

The genus *Alstonia* belongs to the Apocynaceae family. It comprises about 40 species and has a pantropical distribution. *Alstonia boonei* De Wild is a large deciduous tree, up to 45 m tall and 1.2 m in diameter; bole often deeply fluted to 7 m, small buttresses present; bark greyish-green or grey, rough; slash rough-granular, ochre-yellow, exuding a copious milky latex; branches in whorls.

<sup>\*</sup>Correspnding author. E-mail: lagardebetti@yahoo.fr

The leaves are in whorls at nodes, oblanceolate, apex rounded to acuminate, lateral vein prominent almost at right angle to midrib. Inflorescence terminal, compound with 2-3 tiers of pseudo-umbels; primary peduncles 0.5-7 cm long, grevish pubescent; bracts ovate-triangular, 1-1.5 mm long, pubescent; pedicels about 5 mm long. Flowers regular, hermaphrodite, pentamerous; calyx cupular tube about 1 mm long; lobes ovate, about 1.5 mm long, spreading; corolla pale green tube up to 14 mm long; lobes slightly obliquely ovate, up to 6 mm long and wide, pubescent outside. Fruit formed by 2 pendent green follicles up to 60 cm long, longitudinally striate, dehiscing lengthways while on the tree; seeds numerous, flat, about 4 x 2 mm, with tufts of hair at each end 10 mm long. It is found in dry, peripheral, semi-evergreen Guineo-Congolian forest and transitional rainforest. Elsewhere it occurs in similar habitats and in swamp and riverine forests. A. boonei requires large amounts of light and colonizes gaps in the forest. It has plenty of natural regeneration in young secondary forest. Growth is rapid, and it is not uncommon for an annual increment of 1.8 m to occur in the sapling stage. It grows in a succession of crowns and should not be pruned but left to develop secondary crowns, which will later kill off the lower ones. Mature trees are often damaged by wind and decay but are fast growing and coppice readily from the base. The tree snaps easily in strong wind and therefore should not be planted near buildings (Kwaku Adotey et al., 2012; Vivien Faure, 1985. et http://www.worldagroforestrycentre.org/sea/Products/AF Dbases/af/asp/SpeciesInfo.asp?SpID=199). A. boonei is logged as timber in Cameroon and Equatorial Guinea, with the minimum exploitable diameter of 60 cm. But this tree is not currently logged in Gabon. A. boonei is one of the most important medicinal plant species of the Makokou region. This plant is well known by local populations who designate it in different vernacular names including "Gouga" for the Baka pygmies, "Nkouka" for the Kota farmers, "Louob" for the Kwélé and "Ekouk" for the Fang.

This paper aims to discuss the traditional use of *Alstonia boonei* as a medicinal plant species in the Makokou region, to assess its abundance and to estimate the stock of stems of that tree species in the forest.

#### Materials and methods

#### Study area

The Ipassa Biosphere Reserve is located in North East of Gabon, in the Ogooué Ivindo province at 620 km from Libreville and at about 12 km to Makokou city. Makokou itself is the regional capital of the Ogooué-Ivindo province. The Ipassa reserve was listed as a Biosphere reserve since 30 June 1983. And since there, it is the

unique Biosphere Reserve in Gabon. The Ipassa Biosphere Reserve is composed of three main areas including: a central or core area of 10,000 hectare, a 2 km<sup>2</sup> buffer zone, and a 3.5 km<sup>2</sup> transition area. The average altitude is 520 m; the average temperature is 23.9°C while the annual rainfall varies between 1,600 and 1,800 mm.

Guineo-congolian Makokou belongs to the phytogeographical type (White, 1983). Primary forests contain many plant species of Caesalpiniaceae, Burseraceae, and Euphorbiaceae family groups. Secondary forests contain high light demand plant Pycnanthus angolensis species such as and Scyphocephalium ochococoa. Species such as Scorodophleus zenkeri, Santiria trimera, Coula edulis, Anonidium mannii, Afrostyrax lepidophyllus, known as NTFPs (Betti, 2001, 2004) Gabon were listed among the most abundant tree species in the primary forests of the Ipassa Biosphere Reserve. The reserve hosts a large variety of Wildlife species including 129 mammals and 401 birds species (Dupuy, 2008).

The major ethnic groups, the Bantus and the Baka Pygmies live side by side outside the reserve. The Bantus include the Fang, Kwélé, and Kota. Baka Pygmies live mostly scattered in small settlements, mainly in the forest at some distance from the Bantu villages and roads. Bantus and Baka pygmies undertake many activities such as slash and burn agriculture type, hunting, fishing, gathering in the buffer and transition zones

## Ethnobotanical survey

The method used in this study which we call the "method for the popular pharmacopoeia", consists of gathering data on the popular use of medicinal plants in a given area (ex. village). Following this method, the data for this study were obtained from direct interviews with the local people conducted from 05 May to 30th August 2011 in villages settled in the periphery of the Makokou city. The survey aimed at identifying plants used in the popular pharmacopoeia among local people. The household was considered as the sample unit. In each household who accepted to answer to our questions, data were mostly recorded from adult women (mothers), because they usually knew the plants better than men and younger people. They provided useful and firsthand information on the popular use of medicinal plants. During the survey, we made enquiry "as to what ailments were treated by which plant species" rather than asking "which plants were used to treat which ailments". For each health problem cited, the name of the plants and the plant parts used were carefully recorded.

The vernacular names of the plants were recorded as

Site	Line n°	Length (Km)		of	Sampling area (ha)
A	1	2	10		5
A	2	2	10		5
В	3	2	10		5
В	4	2	10		5
В	5	1	5		2,5
В	6	1	5		2,5
Total		10	50		25

Table 1. Sampling parameters.

Table 2. List of informants.

Code_informant		0.0.1.1.0.1	ville a -	Ethnic
		Gender	village	group
Bk1	23	F	Mekob	Baka
Bk2	35	М	Mekob	Baka
Bk3	60	Μ	Mekob	Baka
Fg1	56	F	minkwala	Fang
Fg2	60	F	Eyameyong	Fang
Fg3	47	F	minkwala	Fang
Fg4	65	F	Endoume	Fang
Fg5	70	F	Eyameyong	Fang
Fg6	70	F	minkwala	Fang
Fg7	32	F	minkwala	Fang
Fg8	60	F	minkwala	Fang
Fg9	60	F	minkwala	Fang
Fg10	63	F	minkwala	Fang
Fg11	67	F	Eyameyong	Fang
Ko1	63	F	Lascierie	Kota
Ko2	34	F	Ntsiété	Kota
Ko3	53	F	Ntsiété	Kota
Ko5	50	F	Ntsiété	Kota
Ko6	62	F	Ntsiété	Kota
Ko7	74	F	Ntsiété	Kota
Ko8	90	F	Ntsiété	Kota
Ko10	43	F	Ntsiété	Kota
Ko11	56	F	Ntsiété	Kota
Ko12	35	F	Ntsiété	Kota
Ko15	53	F	Mbondou	Kota
Ko16	46	F	Ntsiété	Kota
Ko17	46	F	Messeb	Kota
Ko18	70	F	Lascierie	Kota
Ko4	76	М	Lascierie	Kota

Ko9	32	М	Mekob	Kota
Ko13	76	М	Lascierie	Kota
Ko14	53	М	Lascierie	Kota
Ko19		М	Mekob	Kota
Kw3	47	F	Messeb	Kwélé
Kw4	39	F	Mekob	Kwélé
Kw1	49	М	Mekob	Kwélé
Kw2	75	М	Messeb	Kwélé
Kw5	40	М	Messeb	Kwélé

much as possible, and we collected the plants mentioned by the informants. The plants were identified in the herbarium of the Institut de Pharmacopée et Medecine Traditionnelle (IPHAMETRA), in Libreville (Gabon). Voucher herbal specimens are kept at the Herbarium of IPHAMETRA. The therapeutic statements were made of a specific disease, a symptom or a physiological effect. Information on the diagnosis of ailments was provided through a semi-structured interview of nurses or local health officials.

# Assessment of the abundance and stock of *A. boonei* in the forest

The assessment of the abundance of *Alstonia boonei* was done in Minkouala, a village situated at 20 km from Makokou, in the road Makokou – Libreville. Minkouala village has about 2 000 inhabitants, composed mainly of the Fang ethnic group. The surrounding forest is a mixture of primary and secondary forests. It is estimated at 10 000 ha of forests, with the production forest occupying 5 000 ha. The area has already been subject to forest logging and mining activities. Villagers practice hunting, fishing, and agriculture. Cassava is considered together with ground nuts as the main crops cultivated by local villagers.

Two zones or sites of production forest were delimitated in the Minkouala village, separated by the road Makokou – Libreville. Site A has 2 000 ha and site B has 3 000 ha. We used a Global Positioning System (GPS) and vegetation maps to settle our sampling plots. The sampling was systematic and stratified to 1 degree when the statistical unit is the plot. The samples or plots of 0.5 ha are distributed systematic ally throughout the entire population. The systematic disposal of plots allows to assume that the intensity of sampling for each stratum is proportional to its area in the forest.

In practice, sampling was carried out along straight and continuous axes or transects. These transects are oriented along a predetermined cardinal direction but are systematically arranged in such a way that they are mostly parallel, equidistant and perpendicular to the general direction of the main road linking Makokou to Libreville.

Rectangular plots arranged along a transect are contiguous and measure 200 m in the direction of the transect (length) and 25 m in the direction perpendicular to the transect (width). This gives a surface area of 0.5 ha for each plot. The mapping activity allowed us to distinguish four main forest types including: the primary forest, the secondary forest, the swamp forest and the cultures (agricultural areas). The distance between two consecutive lines is 800 m. A total of 4 km of lines was planned per site.

Table 1 presents for each site, the lines opened, the number of plots, and the sampling area, A total of 50 plots of 0.5 ha each were inventoried in 6 lines. The two sites have a total surface area of 5 000 ha. A total of 25 ha out of that surface area was totally covered by forest inventories giving an average sampling intensity of 0.5%.

## Data analysis

For analysis, we determined the number of stems in different diameter classes and the density (number of stems/ha). The total number of stems (stock) of the forest is the product of the density by the surface area.

## RESULTS

#### Ethnobotanical survey

A total of 38 informants (table 2) with average age of 54.8 years old prescribed recipes with *Alstonia boonei* in the Makokou region. Those informants are settled in 8 villages and distributed as following in different ethnic groups: Kota (19 informants), Fang (11), Kwélé (5) and Baka (3). A total of 28 informants representing 73.68% were made of women. A total of 81 citations with 14 ailments (table 3) were recorded. Malaria or fever (50.63% of citations), intestinal worms (19%) and wounds

Cod	Ailmant	Name of plant	Associated plant	Plant part	Pharm-form.	Adm.
Ko14	Gonorrhoea	Alstonia boonei	Palisota	St-b	De	Or
Ko2	Malaria/fever	Alstonia boonei	Aframomum sp	St-b	Ма	Or
Ko5	Lumbalgo	Dorstenia psilurus	Alstonia	Le	De	Re
Fg9	wound	Capsicum frutescens	Ass. Alstonia	Fr	Po	Ар
Fg11	wound	Capsicum frutescens	Ass. Alstonia	Fr	Po	Ар
Ko4	wound	Pterocarpus soyauxii	Ass. Alstonia	St-b	Ra	Ар
Fg7	Malaria/fever	Citrus limon	Ass. Alstonia	Fr	De	Or
Fg10	Intestinal worms	Citrus limon	Ass. Alstonia	Fr	De	Or
Fg7	Malaria/fever	Carica papaya	Ass. Alstonia	Le	De	Or
Ko14	Gonorrhoea	Palisota hisrsuta	Ass. Alstonia	Ro	De	Or
Fg7	Malaria/fever	Enanthia chlorantha	Ass. Alstonia	St-b	De	Or
Ko2	Malaria/fever	Aframomum sp	Ass. Alstonia	St-b	Ма	Or
Kw4	Malaria/fever	Capsicum frutescens	Ass. Alstonia	Fr	Ма	Re
Bk2	Malaria/fever	Capsicum frutescens	Ass. Alstonia	Fr	Ма	Re
Kw3	Malaria/fever	Capsicum frutescens	Ass. Alstonia	Fr	Ма	Re
Kw4	Malaria/fever	Capsicum frutescens	Ass. Alstonia	Fr	Ма	Re
Ko5	Lumbalgo	Alstonia boonei	Ass. Dorstenia	St-b	De	Re
Fg9	wound	Alstonia boonei	Capsicum	St-b	Po	Ар
Fg11	wound	Alstonia boonei	Capsicum	St-b	Ra	Ар
Kw4	Malaria/fever	Alstonia boonei	Capsicum	St-b	Ма	Re
Bk2	Malaria/fever	Alstonia boonei	Capsicum	St-b	Ма	Re
Kw3	Malaria/fever	Alstonia boonei	Capsicum	St-b	Ма	Re
Fg10	Intestinal worms	Alstonia boonei	Citrus	St-b	De	Or
Fg7	Malaria/fever	Alstonia boonei	Citrus + Enanthia + Carica	St-b	De	Or
Ko4	wound	Alstonia boonei	Pterocarpus	St-b	Ra	Ар
Ko11	Malaria/fever	Alstonia boonei		St-b	De	Ge-ba
Fg2	Malaria/fever	Alstonia boonei		St-b	De	Or
Fg2	tension	Alstonia boonei		St-b	De	Or
Fg2	Intestinal worms	Alstonia boonei		St-b	De	Or
Fg10	Malaria/fever	Alstonia boonei		St-b	De	Or
Ko11	Malaria/fever	Alstonia boonei		St-b	De	Or
Ko11	Intestinal worms	Alstonia boonei		St-b	De	Or
Ko15	Cough	Alstonia boonei		St-b	De	Or
Bk1	Malaria/fever	Alstonia boonei		St-b	Ма	Or
Bk2	Malaria/fever	Alstonia boonei		St-b	Ма	Or
Bk3	Malaria/fever	Alstonia boonei		St-b	Ма	Or
Fg1	Intestinal worms	Alstonia boonei		St-b	Ма	Or
Fg3	Intestinal worms	Alstonia boonei		St-b	Ма	Or
Fg4	Intestinal worms	Alstonia boonei		St-b	Ма	Or
Fg5	Malaria/fever	Alstonia boonei		St-b	Ма	Or
Fg6	Malaria/fever	Alstonia boonei		St-b	Ма	Or

 Table 3. Citations of Alstonia boonei in folk medicine in the Makokou region, Gabon.

#### Table 3. Cont.

Fg6	Intestinal worms	Alstonia boonei	St-b	Ма	Or
Fg8	Intestinal worms	Alstonia boonei	St-b	Ma	Or
Fg8	vertige	Alstonia boonei	St-b	Ma	Or
Fg8	Stomach disorder	Alstonia boonei	St-b	Ma	Or
Fg9	Malaria/fever	Alstonia boonei	St-b	Ma	Or
Fg9	Intestinal worms	Alstonia boonei	St-b	Ma	Or
Ko1	Filaries	Alstonia boonei	St-b	Ma	Or
Ko2	Lactation	Alstonia boonei	St-b	Ma	Or
Ko2	Intestinal worms	Alstonia boonei	St-b	Ma	Or
Ko3	Malaria/fever	Alstonia boonei	St-b	Ma	Or
Ko5	Malaria/fever	Alstonia boonei	St-b	Ma	Or
Ko6	Malaria/fever	Alstonia boonei	St-b	Ma	Or
Ko7	Malaria/fever	Alstonia boonei	St-b	Ma	Or
Ko8	Hernia	Alstonia boonei	St-b	Ма	Or
Ko9	Malaria/fever	Alstonia boonei	St-b	Ма	Or
Ko10	Malaria/fever	Alstonia boonei	St-b	Ма	Or
Ko11	Lactation	Alstonia boonei	St-b	Ма	Or
Ko12	Malaria/fever	Alstonia boonei	St-b	Ma	Or
Ko13	Filaries	Alstonia boonei	St-b	Ma	Or
Ko15	Cough	Alstonia boonei	St-b	Ma	Or
Ko16	Malaria/fever	Alstonia boonei	St-b	Ma	Or
Ko17	Malaria/fever	Alstonia boonei	St-b	Ма	Or
Ko18	Intestinal worms	Alstonia boonei	St-b	Ма	Or
Ko19	Malaria/fever	Alstonia boonei	St-b	Ма	Or
Ko19	Cough	Alstonia boonei	St-b	Ма	Or
Kw1	Malaria/fever	Alstonia boonei	St-b	Ма	Or
Kw1	Intestinal worms	Alstonia boonei	St-b	Ма	Or
Kw2	Malaria/fever	Alstonia boonei	St-b	Ма	Or
Kw4	Malaria/fever	Alstonia boonei	St-b	Ма	Or
Kw4	Vomiting	Alstonia boonei	St-b	Ма	Or
Kw5	Malaria/fever	Alstonia boonei	St-b	Ма	Or
Fg2	Malaria/fever	Alstonia boonei	St-b	De	Re
Ko15	Cough	Alstonia boonei	St-b	De	Re
Bk1	Malaria/fever	Alstonia boonei	St-b	Ма	Re
Bk3	Malaria/fever	Alstonia boonei	St-b	Ма	Re
Fg6	Intestinal worms	Alstonia boonei	St-b	Ма	Re
Fg9	Malaria/fever	Alstonia boonei	St-b	Ма	Re
Ko10	Malaria/fever	Alstonia boonei	St-b	Ма	Re
Kw1	Malaria/fever	Alstonia boonei	St-b	Ма	Re
Kw1	Intestinal worms	Alstonia boonei	St-b	Ma	Re

Table 3. Legend.

Associated plants (Ass. = Associated with): plants which are prescribed together with other plant (s) for the same prescription. For example, to threat malaria/fever, many informants proposed to drink the decoction composed of the mixture of stem barks of Alstonia and fruit of Citrus limonon. **Plant part**: Fr = fruit; Le = leaf; Ro = root; St-b = stem bark or the bark of the stem,

Pharmaceutical form (Pharm-form): De = decoction; Ma = maceration (soak); Po = pounding; Ra = rapure;

**Mode of administration (Adm)**: Ap = local application; Ge-ba = general bath; or = oral voice; re = rectal voice.

**Code of informant (Cod):** the letters designate the ethnic group (Bk = Baka; Ko = kota; Fg = Fang; Kw = Kwélé; the number is an arbitrary number which distinguishes the informant to other belonging to the same ethnic group.

A citation = one line = one informant in one recipe and one ailment in this table.

A recipe = One, two or many citations comprising the same plant species, the same plant part used, the same pharmaceutical form, the same mode of administration and the same ailment.

#### Les villages suivis lors des enquêtes ethnobotaniques dans la zone de Makokou




Figure 1. Map of all villages surveyed.

(07.6%) appear to be the most cited ailments. Malaria or fever is cited in all ethnic groups with a minimum of 7 citations per group. Intestinal worms are cited in three ethnic groups including Fang (10 citations), Kota (3) and Kwélé (2). Baka pygmies only cited A. boonei for treating malaria or fever. Stem barks are the plant parts that are largely used with 76% of citations. Maceration (68.3%) is the pharmaceutical form that is mostly used, followed by recipes the decoction (24%). The are largely administered through oral voice (70.8% of citations) and sometimes through rectal voice (20.2%). A total of six other plant species distributed in six families are used together with A. boonei in some recipes including: Capsicum frutescens (Solanaceae, 5 citations), Citrus limon (Rutaceae, 2), Enantia chlorantha (Annonaceae, 1), Carica papaya (Caricaceae, 1), Pterocarpus soyauxii (Fabaceae, 1), *Aframomum melegueta* (Zingiberaceae, 1) and *Dorstenia psilurus* (Moraceae, 1).

3.2. Abundance and stock of *Alstonia boonei* in the Minkoula village

Table 4 presents for each *Alstonia boonei's* tree identified, its diameter measured at breast height. Figure 3 illustrates the distribution of *A. boonei* trees in different diameter classes or the specific curve. Almost all diameter classes are represented, which illustrates no specific problem of regeneration.

Ten (10) trees of *Alstonia boonei* were recorded (table 3), which gives a density of 0.4 trees/ha in the two sites. Site A being the site which hosts the high number of stems (6/10). The total number of stems of *A. boonei* estimated for the 5 000 ha of the Minkouala forest is 2 000.

Site	Line	Plot	Diameter (cm)	
А	L1	P1	65	
А	L1	P10	18,3	
А	L2	P10	35	
А	L2	P6	55	
А	L2	P6	90	
А	L2	P7	72	
В	L4	P9	70	
В	L5	P3	22,0	
В	L5	P3	29,0	
В	L6	P3	41,0	

**Table 4.** Trees of *Alstonia boonei* counted in the Minkouala forest with their diameter measured at breast height.

#### Discussions

#### Use of Alstonia boonei out of the Makokou region

Altonia boonei is cited in the Makokou region for treating 14 ailments including; cough, filaries, gonorrhea, hernia, intestinal worms. lactation failure. lombalgo. malaria/fever, stomach disorder, tension, vertiae. vomiting, wound. The usages against malaria/fever are mentioned in 8 countries: Cameroon (Adjanohoun et al., 1996; Cousteix, 1961; Betti, 2001, 2003; Dijk, 1999; Titanji et al., 2008), Congo-Brazzaville (Diafouka, 1997), Ivory Coast (Zirihi Guede, 2004), Equatorial Guinea (Bitsindou, 1996), Nigeria, Senegal, Togo (Richel, 1995), Democratic Republic of Congo (Magilu et al., 1996, Terashima and Ichikawa, 2003).

The usages against intestinal worms are mentioned in four countries including Cameroon (Adjanohoun et al., 1996; Betti, 2001; Cousteix, 1961), Congo-Brazzaville (Ongoka et al., 2004), the Central African Republic and the Democratic Republic of Congo (Bitsindou, 1996).

The Mbuti and Efe hunter-gatherers based in the Ituri forest, Democratic Republic of Congo apply the white sap on snakebites and wounds, while the bark-decoction is taken for stomach disorder and malaria (Terashima and Ichikawa, 2003).

Alstonia boonei is used in the Bipindi-Akom II region, south Cameroon, for treating lactation failure (Dijk, 1999). Cousteix (1961) noted that *A. boonei* together with *Musanga cecropioides* were among the main plant species used by women among the Ewondo ethnic group in the Centre province of Cameroon. The Ewondo healers prescribe many daily drinks of the decoction of the stem barks of *A. boonei* to women. The same healers suggest to drink trice a day, the sap of root barks of *Musanga cecropioides* mostly when the natural milk (mother milk) does not flow enough. All these recipes are well known by the Makokou people. Alstonia boonei is also mentioned against natural milk problems among the Bapundu ethnic group based in Gabon (Bourobou-Bourobou et al., 1996). The plant species is only used here, during the hours that follow the birth of the baby. A. boonei is also used by the Bapundu together with Manihot esculenta to stimulate the milk secretion and to open the galactogenic canals. Musanga cecropioides is recommended when the baby suffers from constipation.

#### Pharmacological activity

The genus *Alstonia* in general, was considered to be not effective against Plasmodium (Wright et al., 1993). The antimalarial tests conducted by Oliver-Bever (1986) with *Alstonia boonei* were not positive. However Zirihi Guede (2004), has revealed a good activity of *A. bonnei* (IC50 < 4  $\mu$ g/ml) against Plasmodium falciparum FcB1/Colombia. This activity can well explain the large use of the plant in the treatment of malaria among the Makokou people.

The stem bark of A. boonei) contains antipyretic (against fever) properties (Olajide et al., 2000; Oliver-Bever, 1986, Osadebe, 2002). The antipyretic property matches with the use of A. boonei in the treatment of fever. Alstonia contains an alkaloid, the alstonine to be precise (Phillipson and O'Neill, 1987; Phillipson et al., amoebicidal 1987), which has properties. The prescriptions of A. boonei against abscess, hernia, backache (lumbalgo), toothache and snake bites can be explained by its analgesic (Olajide et al., 2000) or antiinflammatory (Kweifio-Okai, 1991; Kweifio-Okai et al., 1995; Olajide et al., 2000; Rajic et al., 2000; Osadebe, 2002) properties.

The Apocynaceae family in general is characterized by a white sap (white milk). This milk may explain the large use of *A. boonei* as galactogenic (against lactation failure). If it is, this is the "doctrine of signature" which

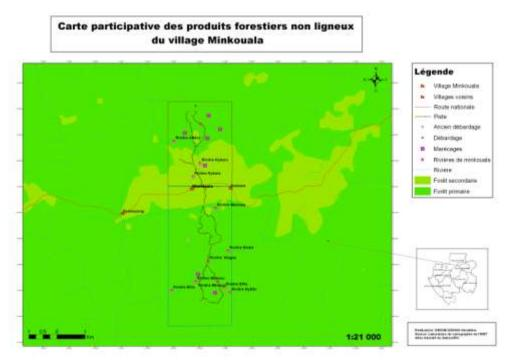


Figure 2. Map of the Village of Minkwala showing the principal road that links Makokou to Libreville.

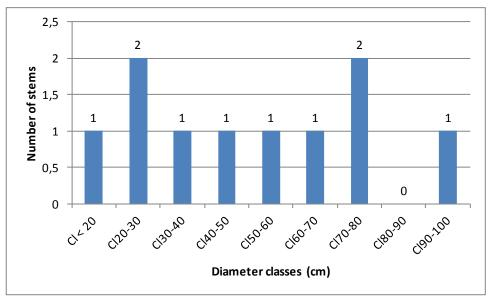


Figure 3. Distribution of Alstonia boonei trees per diameter classes in the Minkwala forest.

aims to link a sign of the plant to its applications in folk medicine (Pousset, 1989).

Alstonia boonei is largely cited against intestinal worms in the Makokou region; but the anthelminthic properties of this plant were not established (Fakae et al., 2000).

Against the backdrops of the many medicinal uses of *A. boonei*, it has been stated that phytochemicals, other than phenolics, the mineral elements, and vitamin C may

be the critical factors in the medicinal effect of the plant (Akinmoladun et al., 2007).

#### Abundance, stock, and biomass of Altonia boonei

Figure 3 illustrates the distribution of *A. boonei* trees in different diameter classes or the specific curve. Almost all

diameter classes are represented, which shows no specific problem of regeneration for that tree species in the Minkouala forest. According to the Pilot Integrated Management Project (API project) which has been working in the East province of Cameroon for a long time, a plant species is said to be less represented for logging when its average density is less than 0.05 stem/ha (Forni, 1997; API, 1995). A. boone's density is 0.4 stems/ha, which shows that this plant species is not threatened in the Minkouala village. The total number of trees or the stock estimated for the 5 000 ha of the production forest delimitated in the Minkouala forest is 2 000. In most of the central African countries, A. boonei is logged atleast at 60 cm of diameter at breast high. In Gabon, the plant seems not to be solicited for its wood. No specific studies have been conducted to estimate the biomass of A. boonei to be harvested on a sustainable basis. We can only assimilate the plant species to other tree species for which such studies have already been conducted. If we assimilate A. boonei to Prunus africana, another medicinal plants, and for which only barks of stems of at least 30 cm of diameter at breast high (dbh) can be harvested in Cameroon (Akoa et al., 2010; Betti et al., 2011) and the Democratic Republic of Congo (Wilungula Balongelwa et al., 2011), the exploitable stock of A. boonei for the Minkouala village will be 1 400 trees. Studies conducted in Cameroon revealed that an exploitable stems of Prunus africana can yield about 50 kg of fresh bark (Betti and Ambara, 2011), when harvested in sustainable maner. This is to move the 50 kg of stem bark on the 1/2 opposite sides, and return at least 5 years later to move the remaining sides on the same tree, or return 10 years latter to move the same side on the same tree. If we consider these elements for A. boonei, the total biomass of the fresh barks to harvest for the 1400 trees estimated is 70,000 kg in 5 years or 14,000 kg per year of fresh bark.

## CONCLUSIONS

A total of 81 citations were recorded for Alstonia boonei in the treatment of 14 ailments by people living around the Makokou city. Malaria or Fever, intestinal worms, wounds appear to be the most important ailments treated with Alstonia boonei in the Makokou region. Drinking the maceration or the decoction of stem barks are the two recipes which are largely cited for A. boonei. Some ailments cited to be treated with A. boonei in the Makokou region are also known for the same plant species in other African countries. There are also ailments such as malaria, fever, or diarrhoea of which the pharmacological activity of A. boonei is almost established in the litterature. This leads credibility of the traditional use of A. boonei in the Makokou region, and of the methods used in this paper to gather data on traditional use of medicinal plants. The density of A. boonei is 0.4 stems/ha in the Minkouala forest, and the exploitable stock to harvest in sustainable manner can be estimated to 1 400 trees. Further reseachs should be conducted as to better define the management parameters for *A. boonei* for its usage as a medicinal plant including: the definition of the minimum diameter of regular fructification, the best minimum diameter of exploitability, the tariff cubage, and the exact biomass of the fresh bark to harvest sustainably.

## ACKNOWLEDGEMENTS

We thank all the villagers who collaborated with us in this study. This document has been produced with the financial assistance of the ACP Secretariat and the European Commission under the EU-ACP « Establishment of a forestry research network for ACP countries» project (9 ACP RPR 91#1- FORENET).

## REFERENCES

- Adjanohoun E, Aboubakar N, Dramane K, Ebot ME, Ekpere JA, Enow-Orock EG, Focho D, Gbilé ZO, Kamanyi A, Kamsu Kom J, Keita A, Mbenkum T, Mbi CN, Mbiele AL, Mbome IL, Mubiru NK, Nancy WL, Nkongmeneck B, Satabié B, Sofowora A, Tamze V, Wirmum, CK (1996). Contribution to Ethnobotanical and Floristic Studies in Cameroon. CSTR/OUA.
- Akinmoladun AC, Ibukun EO, Afor E, Akinrinlola BC, Onibon TR, Akinboboye O, Obouotor EM, Farombi EO (2007). Chemical constituants and antioxidant activity of *Alstonia boonei*. Afr. J. Biotechnol. 6 (10): 1197 – 1201.
- Akoa A, Betti JL, Ewusi Njombe B, Mbarga N, Akagou Zedong HC, Fonkoua C, Mala A W, Nkouna Abia C (2011). Preliminary report on sustainable harvesting of *Prunus africana* (Rosaceae) in the mount Cameroon. Report prepared for the National Forestry Development Agency (ANAFOR), the Cameroon CITES Scientific Authority for flora, in the frame of the project "Non-detriment findings for *Prunus africana* (Hook.f.) Kalman in Cameroon", p.24
- Al-Adhroey AH, Nor ZM, Al-Mekhlafi HM, Mahmud R (2010) Ethnobotanical study on some Malaysian antimalarial plants: A community based survey. J. Ethnopharmacol. 2010; 132:362-364
- API (1995). Generalities on the management of the production forests in the East province of Cameroon. The Pilot Integrated Management Project of Dimako, p. 102.
- Balick MJ (1990). Ethnobotany and the identification of therapeutic agents from the rainforest. In. Chadwick DJ & Marsh J (eds) Bioactive compounds from plants (Ciba Foundation Symposium No. 154). Wiley, Chichester, pp : 22-32.

- Betti JL (2001). Usages traditionnels et vulnérabilité des plantes médicinales dans la réesrve du Dja et dans les marchés de Yaoundé, Cameroun. Thèse de Doctorat, Université Libre de Bruxelles, p. 229.
- Betti JL (2003). Plantes utilisées pour soigner le paludisme dans la reserve du Dja, Cameroun. Revue de Médecines et Pharmacopées Africaines, (17) : 121-130.
- Betti JL (2004). An ethnobotanical study of medicinal plants among the Baka pygmies, in the Dja biosphere Reserve, Cameroon. African Study Monographs 25 (1), 1-27.
- Betti JL, Ambara J (2011). Mass of Prunus africana stem barks on the mount Cameroon forest. Int. J. Biodiversity Conserv. 3 (7): 267 – 279.
- Betti JL, Belinga SJ, Samba D (2011). Stock of Prunus africana stems in the Mount Cameroon forests. Afr. J. Plant Sci. 5(13) : 781-789.
- Bitsindou M (1996). Enquêtes sur la phytothérapie traditionnelle à Kindamba et Odzala (Congo) et analyse des convergences d'usages des plantes médicinales en Afrique centrale. Thèse Doctorat, Université Libre de Bruxelles, P 432.
- Bourobou-Bourobou H, Mounzeo H, Mbatchi B, Posso B (1996). Quelques plantes galactogènes utilisées par les Bapunu au Gabon. Bulletin de Médecines Traditionnelles. 10 (1) : 71-77.
- Cotton (1996). Ethnobotany. Principles and applications. Ed. Wiley, p 424.
- Cousteix PJ (1961). L'art et la pharmacopée des guérisseurs Ewondo (Région de Yaoundé). Recherches et études camerounaises, Yaoundé, IRCAM, 1961, p. 86.
- Diafouka A (1997). Analyse des usages des plantes médicinales dans quatre régions du Congo -Brazzaville. Thèse de Doctorat, Université Libre de Bruxelles, p. 434.
- Dijk JFW (1999). Non-timber forest products in the Bipindi-Akom II region, Cameroon. A socio-economic and ecological assessment. The Tropenbos-Cameroon programme. P. 197.
- Dupuy E (2008). Etude floristique et structurale des forêts de la réserve de biosphère d'Ipassa-Makokou (Gabon). Rapport de stage long à l'étranger. ENGREF, Herbier National du Gabon, IRET. 36 p + Annexes.
- Fakae BB, Campbell AM, Barett J, Scott IM, Teesdale-Spittle PH, Liebau E, Brophy, PM (2000). Inhibition of glutathione S-transferases (GSTs) from parasitic nemathodes by extracts from traditional Nigerian medicinal plants. Phytother. Res. 14 (8), 630-634.
- Forni E (1997). Forests types in the East province of Cameroon and study of the diametric structure of some timber species. Msc. Thesis, Faculty of agronomic sciences, Gembloux, Belgium.
- King SR, Tempesta M S (1994). From shaman to human clinical trials: the role of industry in ethnobotany, conservation and community reciprocity. In Chadwick

DJ & Marsh J (eds) Ethnobotany and the Search for New Drugs (Ciba Foundation Symposium No. 185). Wiley,Chichester, pp. 197-206.

- Kwaku Adotey JP, Etormam Adukpo G, Opoku Boahen Yaw, Ato Armah F (2012) A Review of the Ethnobotany and Pharmacological Importance of Alstonia boonei De Wild (Apocynaceae). ISRN Pharmacol. 2012; 2012: 587160.
- Kweifio-Okai G (1991). Antiinflammatory activity of a Ghanaian antiarthritic herbal preparation : II. Journal of Ethnopharmacology 33 (1-2): 129-133.
- Kweifio-Okai G, Bird D, Field B, Ambrose R, Carrol AR, Smith P, Valdes R (1995). Antiinflammatory activity of a Ghanaian antiarthritic herbal preparation : III. J. Ethnopharmacol. (46): 7-15.
- Olajide OA, Awe SO, Makinde JM, Ekhelar AI, Olusola A, Morebise O, Okpako DT (2000). Studies on the antiinflammatory, antipyretic and analgesic properties of *Alstonia boonei* stem bark. J. Ethnopharmacol. 71 (1-2): 179-186.
- Oliver-Bever D (1986). Medicinal plants in tropical West Africa. Cambridge Univ. Press, p. 375.
- Ongoka PR, Abena AA, Motom M, Ngoliele A, Diatewa M, Okiemi-Andissa N, Attie R (2004). Etude ethnopharmacologique de quelques plantes anthelminthiques du Congo-Brazzaville. Revue de Médecines et Pharmacopées Africaines, (18): 153-159.
- Osadebe PO (2002). Anti-inflammatory properties of the root bark of *Alstonia boonei*. Nig. J. Natural Products And Medicines (6): 39-41.
- Magilu M., Mbuyi M. & Ndjélé M.B. (1996) Plantes médicinales utilisées par les pygmées (Mbute) pour combattre le paludisme dans la zone de Mambasa, Ituri, Zaïre. In L.J.G. van der Maesen, X.M. van der Burgt & J.M. van Medenbach de Rooy (eds.) Kluwer Academic publishers. The Netherlands. The biodiversity of African Plants, 741-746
- Phillipson JD, O'Neill MJ (1987). Antimalarial and amoebicidal natural products. In Hostettemann K. & Lea P.J. Lea (Eds.). Proceedings of the Phytochemical Society of Europe 27. Biologycaly Actives Natural Products. Clerendon Press-Oxford, pp. 49-64.
- Phillipson JD, O'Neill MJ, Wright CW, Bray DH, Warhurst DC (1987). Plants as sources of antimalarial and amoebicidal compounds. Medicinal and poisonous plants of the tropics. Proceedings of symposium of the 14 th International Botanical Congress, Berlin, 24 July-1 August 1987: 70-78.
- Pousset JL, (1989). Plantes médicinales africaines. Utilisation pratique. ACCT, Paris, p. 156.
- Rajic A, Kweifio-Okai G, Macrides T, Sandeman RM, Chandler DS, Polya GM (2000). Inhibition of serine proteases by anti-inflamatory triterpenoids. Planta Med., 66 (3), 206-210.
- Richel T (1995). Les plantes médicinales d'Afrique occidentale. Essai de synthèse sur base de la

banque de données pharmel. Thèse de Doctorat, Université Libre de Bruxelles, p. 232.

- Terashima H, Ichikawa M (2003). A comparative ethnobotany of the Mbuti and Efe hunter-gatherers in the Ituri Forest, Democratic republic of Congo. African Study Monographs 24 (1, 2), 1-168.
- Titanji VPK, Zofou D, Ngemeneya MN (2008). The Antimalarial potential of medicinal plants used for the treatment of malaria in Cameroonian Folk Medicine. Afr. J. Trad. CAM., 5(3): 302-321.
- Vivien J and Faure JJ (1985). Arbres des forêts denses d'Afrique centrale. Ministère des relations extérieures, Coopération et Développement - ACCT, Paris. 551 p.

White F (1983). The vegetation of Africa. A descriptive memoire to accompany the UNESCO/AETFAT/UNSO/Vegetation map of Africa. UNESCO, Paris, 1 vol., 356 p. (Traduction française par Bamps, 1986).

- Wilungula Balongelwa C, Mbayma G, Ipantua G, Matanda JP, Osonkie F, Kambere (2011).
  Preliminary results on the stock of Prunus africana (Rosaceae) in the north Kivu in the Democratic Republic of Congo. Report prepared for the Congolese Institut for the Nature Conservation (ICCN), the Congolese CITES Scientific Authority for flora, in the frame of the project "Non-detriment findings for Prunus africana (Hook.f.) Kalman in the Democratic Republic of Congo", p 49.
- Wright CW, Allen D, Phillipson JD, Kirby GC, Warhurst DC, Massiot G, Le Men-Oliver L (1993). Alstonia species: are they effective in malaria treatment? Journal of Ethnopharmacology 40 (1) : 41-45.
- Zirihi Guede N (2004). Recensement des plantes médicinales antipaludiques du Département d'Issia (Côte d'Ivoire) et étude descriptive de celles ayant une très bonne activité antiplasmodiale. Revue de Médecines et Pharmacopées Africaines (18): 99-103.