

Frontiers of Agriculture and Food Technology ISSN 7295-2849 Vol. 2 (5), pp. 001-006, May, 2012. Available online at www.internationalscholarsjournals.org © International Scholars Journals

Author(s) retain the copyright of this article.

Full Length Research Paper

Expression of a 1-aminocyclopropane-1-carboxylate (ACC) oxidase gene in peach (*Prunus persica* L.) fruit in response to treatment with carbon dioxide and 1-methylcyclopropene: possible role of ethylene

Francis M. Mathooko^{1,*}, Yuki Tsunashima², Yasutaka Kubo² and Akitsugu Inaba²

Accepted 14 March, 2012

In this study we investigated the effect of exogenous ethylene treatment on ethylene production, 1-aminocyclopropane-1-carboxylate (ACC) oxidase activity and expression of an ACC oxidase (*PP-ACO1*) gene previously cloned (Mathooko et al., 2001) in peach (*Prunus persica* L.) fruit. We also investigated the mode of action of CO₂ and 1-methycyclopropene (1-MCP) in the regulation of ethylene biosynthesis during peach fruit ripening. Fruits were treated with various concentrations of ethylene (0.1, 1, 10, 100, 500, 1000 ppm) and also with CO₂ and 1-MCP in the presence or absence of 500 ppm ethylene. Ethylene stimulated ethylene production at concentrations of 100 ppm and above while ACC oxidase activity was stimulated in a concentration-dependent manner. *PP-ACO1* was slightly constitutively expressed and exogenous ethylene stimulated accumulation of its mRNA transcript in a concentration-dependent manner up to 100 ppm after which the level remained constant. CO₂ and 1-MCP inhibited the ethylene-stimulated ethylene production, ACC oxidase activity and accumulation of *PP-ACO1* transcripts by about 50%. These results indicate that ethylene plays a key role in the regulation of ethylene production and ACC oxidase activity and its gene expression in peach fruit. Further the results indicate that CO₂ and 1-MCP regulate ethylene biosynthesis in peach fruit during ripening, at least in part, by antagonizing ethylene action.

Key words: ACC oxidase, carbon dioxide, ehylene, 1-methylcyclopropene, peach, Prunus persica.

INTRODUCTION

Fruit ripening is a genetically programmed event that is characterised by a number of biochemical and physiological processes that alter fruit colour, aroma, flavour, texture and its nutritional value. The onset of ripening in climacteric fruits is marked by a burst of ethylene production and exogeneous ethylene can

induce ripening and concommitantly endogeneous ethylene production (Abeles et al., 1992; Yang and Hoffman, 1984). Enhancement of ethylene production serves as a signalling mechanism with profound physiological consequences and large losses of fruits and vegetables are incurred due to ethylene's effects on plant senescence (Theologis et al., 1992, Mathooko, 1996). The management and control of fruit ripening, therefore, is important for their successful transport and marketing. This can be achieved by use of ethylene action inhibitors such as CO₂ and 1-methylcyclopropene (1-MCP) (Sisler and Serek, 1997; Mathooko et al., 2001).

¹Department of Food Science and Technology, Faculty of Agriculture, Jomo Kenyatta University of Agriculture and Technology, P. O. Box 62000, Nairobi 00200, Kenya.

²Laboratory of Postharvest Agriculture, Faculty of Agriculture, Okayama University, Tsushima, Okayama 700-8530, Japan

^{*}Correspondingauthor. E-Mail: mmathooko@yahoo.co.uk. Tel./Fax: +81 – 86 – 251 – 8337

For a long time 1-aminocyclopropane-1-carboxylate (ACC) synthase, the enzyme that catalyses the conversion of s-adenosyl-L-methionine (AdoMet) to ACC, the immediate precursor of ethylene had been considered the rate limiting enzyme in the ethylene biosynthetic pathway (Yang and Hoffman, 1984; Abeles et al., 1992; Kende, 1993; Mathooko, 1996). However, accumulated evidence indicate that ACC oxidase may also be limiting (Kende, 1993). Indeed the increase in ethylene production that is induced by developmental stages such as fruit ripening is accompanied by increase in the activities of both ACC synthase and ACC oxidase (Yang and Hoffman, 1984; Mathooko, 1996). The induction of these enzymes during fruit ripening (Rottmann et al., 1991; Nakatsuka et al., 1997, 1998; Lelievre et al., 1997; Mathooko et al., 2001) and following ethylene treatment (Woodson et al., 1992; Rottmann et al., 1991; Kim and Yang, 1994) is due to increase in their mRNAs. It is now clear that ACC oxidase (Barry et al., 1996; Lasserre et al., 1996; Tang et al., 1994; Mathooko et al., 2001) is encoded by more than one gene and that the genes induced by different stimuli are differentially regulated (Huang et al., 1991; Kende, 1993; Zarembinski and Theologis, 1994; Fluhr and Mattoo, 1996; Bouquin et al., 1997; Ruperti et al., 2001).

In peach fruit an ACC oxidase-related RNA (Callahan et al., 1992; Tonutti et al., 1997a,b; Ruperti et al., 2001) accumulate as the fruit ripens and more specifically when the fruit has softened to less than 40 N. The expression pattern of ACC oxidase gene during peach fruit development (Tonutti et al., 1997a) and during fruit ripening has previously been studied (Mathooko et al., 2001). Changes in gene expression are critical in the control of fruit ripening and these changes can be controlled at the level of transcription using appropriate postharvest techniques. This study examined the expression pattern of an ACC oxidase gene (PP-ACO1, Accession no. AB044711) which had been cloned earlier (Mathooko et al., 2001) in response to ethylene. It also examined the possible mode of action of 1-MCP and CO₂, both inhibitors of ethylene action, in the regulation of ACC oxidase activity and gene expression in peach fruit. Using CO2 and 1-MCP, we recently demonstrated that the regulation of wound-induced PP-ACO1 gene expression by CO₂ is through its antagonistic effect on ethylene action (Mathooko et al., 2001). Here we show that ripening related PP-ACO1 is also regulated through a positive feedback mechanism.

MATERIALS AND METHODS

Plant Material

Peach (*Prunus persica* cv. Hakuho) fruit at the preclimacteric stage (ethylene production <0'2 nl.g⁻¹·h⁻¹) were obtained from the Experimental Farm of Okayama University, Japan. The fruit were hand-picked and sorted with respect to defects, maturity, and uniformity of shape, size and degree of colour development. All

handling procedures of the freshly harvested fruit were carefully undertaken to avoid any injuries.

Treatments with exogeneous ethylene, CO₂ and 1-MCP

Ethylene treatment was conducted in a static system. Fruit (six per treatment) were enclosed in plastic containers fitted with silicon rubber stoppers and ethylene (0.1, 1, 10, 100, 500 and 1000 ppm) was injected into the containers by means of a syringe and incubated at 24° C for 24 h. After the treatment the containers were flushed with air for 30 min in order to facilitate diffusion of any ethylene adsorbed on the fruit. In order to investigate whether the regulation of ethylene biosynthesis by CO2 and 1-MCP is through their effects on ethylene action, fruit were treated with CO2 or 1-MCP in the presence or absence of 500 ppm ethylene. Fruit were put in plastic containers and flushed with 20% CO2 (balance 20% O₂ and 60% N₂) for 1 h, sealed and then ethylene was injected. For 1-MCP treatment, fruit were treated with 1-MCP for 15 h at 24°C, sealed in plastic containers and then ethylene was injected. Controls were treated with air, 20% CO₂ (balance 20% O₂ and 60% N2), 1-MCP or ethylene only. The containers were incubated at 24°C for 24 h. The concentrations of CO2 and ethylene were verified by gas chromatography. In the appropriate containers, small beakers containing 20% KOH and/or 0.25 M Hg(ClO₄)₂ were included to absorb CO2 and ethylene respectively, released by the fruit (Liu et al., 1985). The 1-MCP used was synthesized according to the method of Magid et al. (1971) as a stable lithium derivative in ether solution and stored at -20°C until use. Intact fruit were enclosed in 10 L glass jars fitted with a silicon rubber stopper. 1-MCP gas was generated by aqueous neutralization of the lithium derivative as described by Nakatsuka et al. (1997) and injected into the containers. The 1-MCP concentration was estimated to be 10 -20 nl/litre.

Measurement of ethylene production

Fruit were enclosed in 1.5-litre plastic containers fitted with silicon rubber stoppers for gas sampling and incubated at 24°C for 1 h. A 1-ml gas sample was withdrawn from the containers using a gastight hypodermic syringe. Ethylene concentration in the headspace gas was assayed by injecting the gas sample into a Shimadzu gas chromatograph (Model GC -4CM, Shimadzu Corp., Kyoto, Japan) equipped with an activated alumina column and a flame ionization detector.

Determination of ACC oxidase activity

ACC oxidase activity was assayed *in vivo* by measuring the capability of the tissue to convert administered ACC to ethylene as previously described (Mathooko et al., 1993).

RNA extraction

Total RNA was extracted using the hot borate method of Wan and Wilkins (1994) with minor modifications as previously described (Mathooko et al., 2001).

Plasmid DNA and radiolabeling

The cDNA fragment used in this study was cloned from peach fruit using reverse transcriptase polymerase chain reaction as previously described (Mathooko et al., 2001). The cDNA fragment for ACC oxidase was designated *PP-ACO1* (Accession no. AB044711).

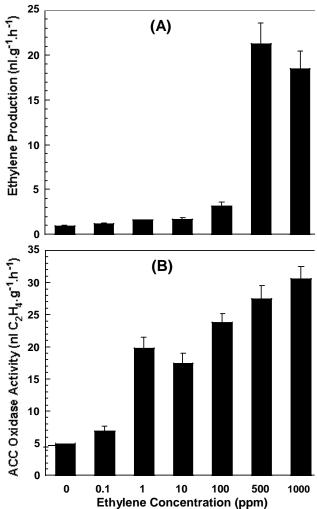


Figure 1. Ethylene production (A) and ACC oxidase activity (B) in preclimacteric peach fruits treated at 24°C with air (control) or various concentrations of ethylene. The vertical bars are mean \pm SE of three replications.

RNA blotting and northern hybridization analysis

Total RNA (6 µg per lane) was subjected to electrophoresis on a 1.2% agarose gel containing 0.66 M formaldehyde and 1x MOPS (20 mM MOPS, 5 mM sodium acetate and 1 mM EDTA) and were blotted overnight by capillary transfer to nylon membranes (Hybond $\rm N^{\dagger}$, Amersham International) in 20x SSPE [1x SSPE is 0.15 M NaCl, 10 mM NaH2PO4 and 1 mM EDTA (pH 7.4)] according to the manufacturer's instructions. After transfer, the membranes were baked at 80°C for 30 min and the RNAs were cross-linked to the membranes by UV irradiation using a UV cross linker (Amersham International). Northern hybridization analysis was then carried out as previously described (Mathooko et al., 2001). Actin was used as an internal control.

RESULTS

Effect of exogeneous ethylene treatment on ethylene production and ACC oxidase activity

Ethylene is known to regulate its own biosynthesis both

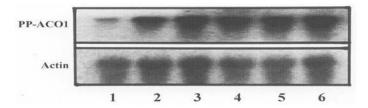


Figure 2. Expression of *PP-ACO1* gene in preclimacteric peach fruits treated at 24°C with air (control) or various concentrations of ethylene. Lane 1: air, Lanes 2, 3, 4, 5 and 6, 1, 10, 100, 500 and 1000 ppm of ethylene, respectively.

positively and negatively. We, therefore, investigated the role of ethylene in the regulation of ethylene production and ACC oxidase activity. Fruit were treated for 24 h at 24°C with various concentrations of ethylene. Exogenous ethylene stimulated ethylene production at concentrations of 100 ppm and above (Figure 1A) while ACC oxidase activity (Figure 1B) was stimulated in a concentration-dependent manner from 1 ppm. At 1000 ppm ethylene stimulated ethylene production and ACC oxidase activity twentyfolds and sixfolds, respectively.

Effect of exogeneous ethylene treatment on PP-ACO1 gene expression

PP-ACO1 was slightly constitutively expressed in the fruit (Figure 2). However, the accumulation of *PP-ACO1* transcript increased with increase in ethylene concentration up to 100 ppm after which the transcript level remained constant. Based on this observation, we investigated the mode of action of CO₂ and 1-MCP in the regulation of ethylene biosynthesis and expression of the ACC oxidase gene.

Effect of CO₂ and 1-MCP on ethylene production and ACC oxidase activity

Fruit were treated with air, CO_2 or 1-MCP in the presence or absence of 500 ppm ethylene. As expected ethylene stimulated ethylene production (Figure 3A) and ACC oxidase activity (Figure 3B). CO_2 and 1-MCP inhibited ethylene-induced ethylene production and ACC oxidase activity by about 50% compared to that of fruit treated with ethylene and air.

Effect of CO₂ and 1-MCP on ethylene-stimulated *PP-ACO1* gene expression

The effects of ethylene, CO₂ and 1-MCP on ethylene production and ACC oxidase activity paralleled their respective effects on the accumulation of *PP-ACO1* mRNA transcript. Ethylene stimulated the accumulation of *PP-ACO1* transcripts. However, CO₂ and 1-MCP

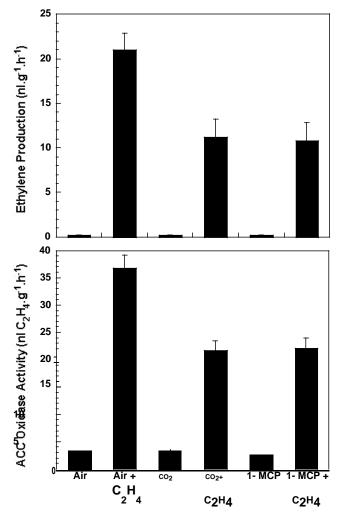


Figure 3. Ethylene production (A) and ACC oxidase activity (B) in preclimacteric peach fruits treated at 24°C with air, CO_2 or 1-MCP in the presence or absence of 500 ppm of ethylene. The vertical bars are mean \pm SE of three replications.

inhibited this ethylene-induced accumulation of *PP-ACO1* transcript by 50 and 60%, respectively (Figure 4).

DISCUSSION

Preclimacteric fruits produce very little ethylene because of their low activities of both ACC synthase and ACC oxidase. However, when fruits are treated with exogenous ethylene, for a short period, an increase in the tissue capability to oxidize ACC to ethylene is observed (Liu et al., 1985). Ethylene stimulates the development of ACC oxidase activity in a number of plant tissues (Liu et al., 1985; Bufler, 1986; Kim and Yang, 1994). This stimulation is correlated with the accumulation of transcripts for ACC oxidase (Kim and Yang, 1994; Tang et al., 1994; Peck and Kende, 1995; Barry et al., 1996), thereby suggesting transcriptional regulation. Callahan et al. (1993) reported that treatment of preclimacteric peach

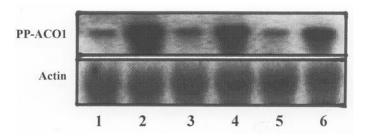


Figure 4. Expression of *PP-ACO1* gene in preclimacteric peach fruits treated at 24°C for 24 h with air, CO₂ or 1-MCP in the presence or absence of 500 ppm of ethylene. Lane 1:air; Lane 2: air + ethylene; Lane 3: CO₂; Lane 4: CO₂ + ethylene; Lane 5: 1-MCP and Lane 6: 1-MCP + ethylene.

fruit with ethylene had no effect on ACC synthase RNA accumulation although this treatment caused accumulation of ACC oxidase RNA.

It has been suggested that the expression of ACC oxidase mRNA is regulated by low basal level of ethylene (Oetiker and Yang, 1995). In the present study an ethylene concentration of between 0.1 and 100 ppm stimulated ACC oxidase activity without any significant change in ethylene production. Liu et al (1985) reported that when preclimacteric tomato and cantaloupe fruits were treated with ethylene, ACC oxidase activity increased without concomitant increase in ACC content or ethylene production indicating that the increase in ACC oxidase activity precedes that of ACC synthase. The accumulation of PP-ACO1 increased with increase in ethylene concentration up to 100 ppm and the level remained constant thereafter. The presence of CO2 and 1-MCP counteracted the effects of ethylene on the accumulation of PP-ACO1 mRNA transcript by about 50 and 60%, respectively, in parallel with their effects on ethylene production and ACC oxidase activity. Carbon dioxide only slightly inhibits ethylene -promoted ACC oxidase activity and this is related to the concentration of ethylene used, being less effective when ethylene concentration is high (Bufler, 1986). NBD eliminates completely ethylene-promoted ACC oxidase activity in cantaloupe (Liu et al., 1985). In preclimacteric apple fruit (Dong et al., 1992, Ross et al., 1992) and in peach (Tonutti et al., 1997a), both ACC oxidase activity and transcript are undetectable but are markedly induced by an exogeneous ethylene treatment indicating that ethylene-dependent expression of the ACC oxidase gene is regulated at the transcriptional level. This is in agreement with observations made by Ruperti et al. (2001) who reported that accumulation of PP-ACO1 mRNA in peach fruit is promoted by treatment with propylene. Indeed, a primary ethylene-responsive element (PERE) similar to that of tomato E4 is present in the promoter region of PP-ACO1 (Ruperti et al., 2001) as is the case in the promoters of several ethylene-regulated genes (Solano et al., 1998).

When preclimacteric apple fruit are treated with exog-

eneous ethylene, ACC oxidase activity and accumulation of its transcript increase progressively with increasing duration of ethylene treatment (Dong et al., 1992). In peach fruit treated with ethylene, the ACC oxidase transcript level was not correlated to ethylene production (Tonutti et al., 1997b). In 'Andes' and 'Earl's Favorite' melon fruit ethylene greatly stimulates the accumulation of ACC oxidase transcript in both cultivars while it only slighlty induces accumulation of ACC synthase transcript in 'Andes' and not in 'Earl's Favorite' (Shiomi et al., 1999). This may be taken to imply that the effects of ethylene may also be cultivar dependent. The inhibition of ethylene-induced ACC oxidase activity and accumulation of its transcript by CO2 and 1-MCP indicates that in ripening peach fruit, the regulation of ethylene biosynthesis is, at least in part, through their antagonistic effects on ethylene action. Furthermore, transgenic technology has demonstrated a requirement for ethylene synthesis and action for fruit to ripen normally (Theologis, 1992). By studying the expression pattern of mRNAs for phytoene synthase, an enzyme regulated by ethylene, Rothan et al. (1997) concluded that CO₂ may regulate ethylene biosynthesis in tomato fruit by interfering with ethylene signaling besides other mechanisms (de Wild et al., 1999). 1-MCP has been shown to have direct effect on ethylene perception (de Wild et al., 1999) particularly through its effect on the expression of ethylene receptor genes such as Pp-ERS1 in peach fruit (Rasori et al., 2002).

We (Mathooko et al., 2001) have previously found that exogenous ethylene stimulated wound-induced ACC oxidase activity and accumulation of its mRNA. These effects were, however, counteracted by CO₂ and 1-MCP. The contrary was true for wound-induced ACC synthase (Mathooko et al., 2001). This and our present observation indicate that both wound-induced and ripening-related ACC oxidase activity and mRNA accumulation in peach fruit are regulated through a positive feedback mechanism. It is plausible, therefore, that the *PP-ACO1* mRNA constitutively present in peach fruit (Mathooko et al., 2001) could be regulated by endogenous ethylene present in the tissue.

ACKNOWLEDGEMENT

This work was supported by a Grant-in-Aid (no. 97127 to F. M. Mathooko) from the Japan Society for the Promotion of Science (JSPS Postdoctoral Fellowship, 1997 to 1999).

REFERENCES

- Abeles FB, Morgan PW, Saltveit ME Jr (1992). Ethylene in Plant Biology. 2 Ed. Academic Press. New York.
- Barry CS, Blume B, Bouzayen M, Cooper W, Hamilton AJ, Grierson D (1996). Differential expression of the 1-aminocyclopropane-1-carboxylate oxidase gene family of tomato. Plant J. 9: 525-535.

- Bouquin T, Lassere E, Pradier J, Pech JC, Balague C (1997). Wound and ethylene induction of ACC oxidase melon gene CM-ACO1 occurs via two direct and independent transduction pathways. Plant Mol. Biol. 35: 1029-1034.
- Bufler G (1986). Ethylene-promoted conversion of 1-aminocyclopropane-1 -carboxylic acid to ethylene in peel of apple at various stages of fruit development. Plant Physiol. 80: 539-543.
- Callahan AM, Morgens PH, Wright P, Nichols Jr K E (1992). Comparison of pch313 (pTOM13 homolog) RNA accumulation during fruit softening and wounding of two phenotypically different peach cultivars. Plant Physiol. 100: 482-488.
- Callahan AM, Fishel D, Dunn LJ (1993). Relationship of ACC oxidase RNA, ACC synthase RNA, and ethylene in peach fruit. In: Cellular and Moleculer Aspects of the Plant Hormone Ethylene. Edited by Pech, J.C., Latche, A. and Balague, C. pp. 31-32. Kluwer Academic Publishers, Dordrecht, The Netherlands.
- de Wild HPJ, Woltering EJ, Peppelembos HW (1999). Carbon dioxide and 1-MCP inhibit ethylene production and respiration of pear fruit by different mechanisms. J. Exp. Bot. 50: 837-844.
- Dong JG, Fernandez-Maculet JC, Yang SF (1992). Purification and characterization of 1-aminocyclopropane-1-carboxylate oxidase from apple fruit. Proc. Natl. Acad. Sci. USA 89: 9789-9793.
- Fluhr R, Mattoo AK (1996). Ethylene Biosynthesis and perception. CRC Crit. Rev. Plant Sci. 15: 479-523.
- Huang PL, Parks JE, Rottmann WH, Theologis A (1991). Two genes encoding 1-aminocyclopropane-1-carboxylate synthase in zucchini (*Cucurbita pepo*) are clustered and similar but differentially regulated. Proc. Natl. Acad. Sci. USA 88: 7021-7025.
- Kende H (1993) . Ethylene biosynthesis. Annu. Rev. Plant Physiol. Plant Mol. Biol. 44: 283-307.
- Kim WT, Yang SF (1994). Structure and expression of cDNAs encoding 1-aminocyclopropane-1-carboxylate oxidase homologs isolated from excised mung bean hypocotyls. Planta 194: 223-229.
- Lasserre E, Bouquin T, Hernandez JA, Bull J, Pech JC, Balague C (1996). Structure and expression of three genes encoding ACC oxidase homolgs from melon (*Cucumis melo* L.). Mol. Gen. Genet. 251: 81-90.
- Lelievre J-M, Tichit L, Dao P, Fillion L, Nam Y-W, Pech J-C, Latche A (1997) . Effects of chilling on the expression of ethylene biosynthetic genes in Passe-Crassane pear (*Pyrus communis* L.) fruits. Plant Mol. Biol. 33: 847-855.
- Liu Y, Hoffman NE Yang SF (1985). Promotion by ethylene of the capability to convert 1-aminocyclopropane-1-carboxylic acid to ethylene in preclimacteric tomato and cantaloupe fruits. Plant Physiol. 77: 407-411.
- Magid RM, Clarke TC, Duncan CD (1971). An efficient and convenient synthesis of 1-methylcyclopropene. J. Org. Chem. 36: 1320-1321.
- Mathooko FM (1996). Regulation of ethylene biosynthesis in higher plants by carbon dioxide. Postharvest Biol. Technol. 7: 1-26.
- Mathooko FM, Kubo Y, Inaba A, Nakamura R (1993). Regulation by carbon dioxide of wound-induced ethylene biosynthesis in tomato pericarp and winter squash mesocarp tissues. Postharvest Biol. Technol. 3: 27-38.
- Mathooko FM, Tsunashima Y, Owino WZO, Kubo Y, Inaba A (2001). Regulation of genes encoding ethylene biosynthetic enzymes in peach (*Prunus persica* L.) fruit by carbon dioxide and 1-methylcyclopropene. Postharvest Biol. Technol. 21: 265-281.
- Nakatsuka A, Shiomi S, Kubo Y Inaba A (1997). Expression and internal feedback regulation of ACC synthase and ACC oxidase genes in ripening tomato fruit. Plant Cell Physiol. 38: 1103-1110.
- Nakatsuka A, Murachi S, Okunishi H, Shiomi S, Nakano R, Kubo Y, Inaba A (1998). Differential expression and internal feedback regulation of 1-aminocyclopropane-1-carboxylate synthase, 1aminocyclopropane-1-carboxylate oxidase, and ethylene receptor genes in tomato fruit during development and ripening. Plant Physiol. 118: 1295-1305.
- Oetiker JH, Yang SF (1995). The role of ethylene in fruit ripening. Acta Hortic. 398: 167-178.
- Peck SC, Kende H (1994). Sequential induction of the ethylene biosynthetic enzymes by indole-3-acetic acid in etiolate peas. Plant Mol. Biol. 28: 293-301.
- Rasori A, Ruperti B, Bonghi C, Tonutti P, Ramina A (2002). Characteriz-

- ation of two putative ethylene receptor genes expressed during peach fruit development and abscission. J. Exp. Bot. 53: 2333-2339.
- Ross GS, Knighton ML, Lay- Yee M (1992). An ethylene-related cDNA from ripening apples. Plant Mol. Biol. 19: 231-238.
- Rothan C, Duret S, Chevalier C, Raymond P (1997). Suppression of ripening-associated gene expression in tomato fruits subjected to a high CO₂ concentration. Plant Physiol. 121: 751-755.
- Rottmann WH, Peter GF, Oeller PW, Keller JA, Shen NF, Nagy BP, Taylor LP, Campbell AD, Theologis A (1991). 1-Aminocyclopropane-1-carboxylate synthase in tomato fruit is encoded by a multigene family whose transcription is induced during fruit and floral senescence. J. Mol. Biol. 222: 937-961.
- Ruperti B, Bonghi C, Rasori A, Ramina A, Tonutti P (2001). Characterization and expression of two members of the peach 1aminocyclopropane-1-carboxylate oxidase gene family. Physiol. Plant. 111: 336-344.
- Shiomi S, Yamamoto M, Nakamura R, Inaba, A (1999). Expression of ACC synthase and ACC oxidase genes in melons harvested at different stages of maturity. J. Japan. Soc. Hortic. Sci. 68: 10-17.
- Sisler EC, Serek M (1997). Inhibitors of ethylene responses in plants at the receptor level: Recent developments. Physiol. Plant. 100: 577-582.
- Solano R, Stepanova A, Chao Q, Ecker JR (1998). Nuclear events in ethylene signalling: A transcriptional cascade mediated by Ethylene-Response Factor1. Gene Dev. 12: 3703-3714.
 - Tang X, Gomes AMTR, Bhatia A, Woodson WR (1994). Pistil-specific and ethylene-regulated expression of 1-aminocyclopropane-1-carboxylate oxidase gene in petunia flowers. Plant Cell 6: 1227-1239.

- Theologis A (1992). One rotten apple spoils the whole bushel: The role of ethylene in fruit ripening. Cell 70: 181-184.
- Tonutti P, Bonghi C, Ruperti B, Ramina A (1997a). The modulation of ethylene biosynthesis and ACC oxidase gene expression during peach fruit development and fruitlet abscission. In: Biology and Biotechnology of the Plant Hormone Ethylene. Edited by Kanellis, A.K., Chang, C., Kende, H. and Grierson, D. pp. 149-153.. Kluwer Academic Publishers, Dordrecht, The Netherlands.
- Tonutti P, Bonghi C, Ruperti B, Tornielli GB, Ramina A (1997b). Ethylene evolution and 1-aminocyclopropane-1-carboxylate oxidase gene expression during early development and ripening of peach fruit. J. Amer. Soc. Hortic. Sci. 122, 642-647.
- Wan C-Y, Wilkins TA (1994). A modified hot borate method significantly enhances the yield of high-quality RNA from cotton (*Gossypium hirsutum* L.). Anal. Biochem. 223: 7-12.
- Woodson WR, Park KY, Drory A, Lasen PB, Wang H (1992). Expression of ethylene biosynthetic pathway transcripts in senescing carnation flowers. Plant Physiol. 99: 526-532.
- Yang SF, Hoffman NE (1984) . Ethylene biosynthesis and its regulation in higher plants. Annu. Rev. Plant Physiol. 35: 155-189.
- Zarembinski TI, Theologis A (1994) Ethylene biosynthesis and action: A case of conservation. Plant Mol. Biol. 26; 1579-1597.