

African Journal of Crop Science ISSN: 2375-1231 Vol. 13 (1), pp. 001-006, January, 2025. Available online at www.internationalscholarsjournals.org © International Scholars Journals

Author(s) retain the copyright of this article.

Full Length Research Paper

Comparative Analysis of Soil Water-Soluble Organic Carbon Across Diverse Alpine Grassland Ecosystems in Northern Tibet, China

Xuyang Lu^{1,2}*, Jihui Fan¹, Yan Yan² and Xiaodan Wang^{1,2}

¹Key Laboratory of Mountain Environment Evolvement and Regulation, IMHE, CAS, Chengdu 610041, China. ²Shenzha Alpine Steppe and Wetland Ecosystem Observation and Experiment Station, IMHE, CAS, Shenzha 853100, China.

Accepted 5 September, 2024

Water soluble organic carbon (WSOC) is the most mobile and reactive soil carbon source available. It plays an important role in many biogeochemical processes. In this study, we assessed WSOC in the upper 0 to 15 cm soil layer, during the growing season of three representative alpine grassland types of Northern Tibet, with an average elevation of over 4500 m. We also evaluated the contributions of soil environmental factors on the three types of grassland. We found that the WSOC was typically higher at the first sampling in May and decreased with subsequent samples. Furthermore, over the short growing season, the alpine meadow steppe ecosystem had significantly higher WSOC content than the alpine meadow and alpine steppe ecosystems. Soil WSOC of alpine grasslands also negatively correlated with both soil temperature and moisture. These results indicated that soil WSOC is considerably different among the different types of grassland in the same alpine area, and we conclude that soil environmental conditions including soil temperature and moisture are important influencing factors that control soil WSOC content.

Key words: Water soluble organic carbon, soil temperature, soil moisture, alpine grassland, Northern Tibet.

INTRODUCTION

Northern Tibet is the source of many important rivers in China and Asia, such as the Yangtze, Nu (Salween River), Lancang (Mekong River), among numerous other rivers and high mountain lakes. The average elevation of the region is more than 4,500 m above sea level and it is the highest part of the Tibetan Plateau (Zhang et al., 2006; Gao et al., 2009a, b). It is also a major livestock production centre in Tibet which is one of the nation's five key livestock raising provinces. Alpine grasslands play a vital role in local environment protection and stockbreeding. These grasslands are the dominant ecosystem occupying about 94% of Northern Tibet. As a result of the extremely harsh natural environment and an average elevation of over 4500 m (Gao et al., 2009a), the alpine grassland of Northern Tibet is a fragile ecosystem (Gao et al., 2009b, c). Being a fragile ecosystem, the alpine grassland ecosystem in Northern Tibet is extremely sensitive to climate change and human activities (Gao et al., 2009c).

*Corresponding author. E-mail: xylu@imde.ac.cn.

Water soluble organic carbon (WSOC) was defined as the entire pool of water soluble organic carbon either sorbed on soil or sediment particles or dissolved in interstitial pore water (Tao and Lin, 2000a). WSOC accounts for a small portion of the total soil organic carbon content (Tao and Lin, 2000a; Ohno et al., 2007; Barbara and Fabrizio, 2009). Nevertheless, WSOC are considered as a most mobile and reactive soil carbon source which modulates a number of physical, chemical and biological processes in both aquatic and terrestrial environments (Schnabel et al., 2002; Marschner and Kalbitz, 2003; Halvorson and Gonzalez, 2008). In most soils, the majority of organic carbon is in insoluble form except for a small fraction that is water soluble and not yet leached out. This fraction of organic carbon is called the water soluble organic carbon (WSOC). It is the most important carbon source for soil microorganisms (Sparling et al., 1998; Schnabel et al., 2002; Marschner and Kalbitz, 2003), so both the quantitative and qualitative aspects of WSOC are very important for soil ecosystem studies (Gao et al., 1999; Gregorich et al., 2003; Kalbitz et al., 2003; Shamrikova et al., 2006; Embacher et al., 2007; Barbara and Fabrizio, 2009).

Parameter	AM	AMS	AS
BD(g⋅cm ⁻³)	1.15b (0.18)	1.72a (0.05)	1.76a(0.04)
рН	8.75a (0.0)	8.81a (0.1)	8.78a (0.1)
SOC(g⋅kg ⁻¹)	13.11a (0.8)	13.68a (2.3)	11.12a (2.1)
Total N(g⋅kg ⁻¹)	1.09b (0.1)	1.63a (0.2)	1.03b (0.2)
Total P(g⋅kg ⁻¹)	0.46a (0.02)	0.52a (0.04)	0.52a(0.03)
Total K(g⋅kg ⁻¹)	27.38b (0.2)	28.51b (0.4)	31.22a (0.4)
Particle-size fraction (%)			
2 - 1 mm	7.27 (2.9)	3.75 (1.7)	2.02(0.9)
1 - 0.5 mm	21.3 (4.9)	15.72 (3.8)	13.15 (1.5)
0.5 - 0.25 mm	23.18 (2.8)	25.7 (2.7)	24.79 (0.7)
0.25 - 0.05 mm	26.53 (8.3)	40.18 (2.9)	45.41 (3.2)
0.05 - 0.02 mm	5.73 (1.1)	5.18 (1.4)	5.86(1.1)
0.02 - 0.002 mm	12.13 (3.8)	7.31 (2.0)	7.24(1.2)
<0.002 mm	3.86 (1.5)	2.15 (0.7)	1.53(1.5)

Table 1. Chemical and physical properties (mean \pm SD) of soils under alpine meadow (AM), alpine meadow steppe (AMS) and alpine steppe (AS).

Different letters (a and b) across different types of grasslands are different from each other at P≤0.05 level.

Many environmental factors affect WSOC in soils, such as ecosystem acidification (Shamrikova et al., 2006; Karavanova et al., 2007), litter quality as influenced by forest composition (Shamrikova et al., 2006; Ohno et al., 2007), pig slurry addition (Hernández et al., 2007), steam soil disinfestations (Roux-Michollet et al., 2010) and soil temperature (Tao et al., 2000b). Northern Tibet is located in a cold and semi-arid plateau monsoon climate region. Soil temperature and moisture are key factors that control plant growth, distribution, and soil ecology in this cold and semi-arid ecosystem (Baumann et al., 2009; Gao et al., 2009b). It is well established that soil temperature and moisture are key factors influencing soil microbial activity and soil organic matter decomposition (Chen et al., 2007; Dijkstra and Cheng, 2007; Gao et al., 2009b). However, currently, little is known about WSOC and the factors affecting it in alpine grassland soil of the Northern Tibet. The aim of the present study is to analyze variations in soil WSOC, under three types of alpine grasslands (alpine meadow, alpine meadow steppe and alpine steppe) during the growing season, and study their relationships with soil environmental factors.

MATERIALS AND METHODS

Study site

To identify WSOC and the possible effects of soil environmental factors on it, we compared three different types of grasslands (alpine meadow, AM; alpine meadow steppe, AMS; alpine steppe, AS) at Shenzha Alpine Steppe and Wetland Ecosystem Observation and Experiment Station (N 30°57', E 88°42',4675 m a.s.l.) located in Northern Tibet, which has a cold and semi-arid plateau monsoon climate. The annual mean air temperature was 0°C. The average annual precipitation was 300 mm, and most of it

occurred during May to September. There was no absolute frostfree season and the frosty period was up to 279.1 days. The annual mean time of solar radiation was 2915.5 h. Vegetation coverage of AM was about 70%, which was dominated by *Kobresia humilis* and occasionally distributed with individuals of *Oxytropis* spp., *Grindelia squarros* and *Aster tataricus L*. In AMS, the distributed species were similar to AM, but coverage was at 40%. *Stipa purpurea*, *Artemisia capillaris Thunb* and *Rhodiola rotundaia* assemblages dominated the vegetation species in AS with less than 20% coverage.

Soil sampling and analyses

Soils were sampled from each type of grassland during May to September to capture the dynamic variabilities during the 2010 growing season. Three replicate samples with a depth of 0 to 15 cm were collected at each grassland site. Soil samples were kept at 4°C in cool boxes during transport to the laboratory. Soil samples for WSOC were stored in a refrigerator at 4°C and processed within 10 sampling days. In addition, soil samples for chemical and physical properties were determined during the first sampling. Soil moisture and temperature were automatically monitored by a weather station.

Soil properties were determined using regular analysis methods (Liu, 1996). Soil bulk density was determined as the moisture-

corrected (oven-dried at 105°C) mass of each sample divided by

the measured excavation volume. SOC was determined using wet oxidation by $K_2Cr_2O_7$. The micro-Kjeldahl digestion method was used to determined total N content. Total P and K contents were determined using the NaOH and HF-HClO₄ digestion methods, respectively. Soil particle-size fractions were determined by a laser diffraction instrument (Malvern Mastersizer 2000 particle size analyzer, Worcs, UK). Chemical and physical properties of soils are presented in Table 1.

Measurement of WSOC and TSN

To determine the WSOC, fresh sample of each soil was treated with

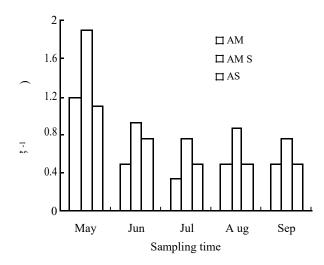


Figure 1. Seasonal patterns of water soluble organic carbon (WSOC) at three contrasting alpine grassland ecosystems across the plant growing season. The generalized linear mixed model (GLMM) statistics are summarized with significant effects in italics for WSOC: *Month* $F_3 = 50.41$, P<0.001, site $F_2 = 39.91$, P<0.001, month×site $F_8=3.87$, P = 0.001.

deionized water using soil/water ratios 1:5 (W/V) for 30 min under agitation (130 times/min) in a flask. After the extraction, samples were centrifuged at 6500 r/min for 15 min. Supernatants were filtered with a 0.22 μ m millipore membrane. Water extraction organic carbon and total soluble nitrogen (TSN) of the filtrate was determined by a Vario TOC cube total organic carbon analyzer (Elementar Analysensysteme GMBH., Germany).

Statistical analyses

The generalized linear mixed model adapted the alpine grassland type and the sampling time as the main factors for analyzing the soil WSOC. One-way ANOVA was used to test the differences of soil chemical and physical properties among the three alpine grasslands, and a LSD test was used to distinguish differences at p = 0.05. Relationship between the WSOC and soil environmental factors was tested using linear correlation analysis. All analyses were performed using the SPSS 11.5 statistical software package (SPSS Inc., USA).

RESULTS AND DISCUSSION

Seasonal variations of soil WSOC and TSN

WSOC concentration changed rapidly during the early part of the growing season at all three alpine grassland sites (Figure 1). At all the three sites, the WSOC were typically high at the first sampling and decreased with subsequent samples. This seasonal variation was more obvious in the AMS site, compared to the other two alpine grassland sites. In the AM site, the WSOC decreased from May (1.19 g kg⁻¹) and reached minimal value in July (0.37 g kg⁻¹), and gradually increased after July. In contrast to the AM site, there were no significant

changes in WSOC levels at the AMS and AS sites from July to September. Our results are in agreement with Herbauts (2003), who observed a seasonal fluctuation of WSOC which appears throughout the year from fall to midsummer in three acid soils. Results from generalized linear mixed models (GLMM) demonstrated that, soil sampling times had a significant effect on WSOC concentration (Figure 1).

Early studies showed that, WSOC was significantly and positively correlated to water soluble soil nitrogen in different ecosystems (Ghani et al., 2007; Montaño et al., 2007; Halvorson and Gonzalez, 2008). Water soluble nitrogen also plays an important role in ecosystem nutrient fluxes and plant nutrition (Huang and Schoenau, 1998). In alpine grassland ecosystem, monthly soil TSN concentration showed seasonal variations ranging from 13.63 to 55.61 mg kg⁻¹ across all alpine grassland sites and sampling dates (Figure 2). The highest TSN values of the three sites were obtained in June, and the soil TSN concentration of the AM, AMS and AS sites were 28.40, 55.61 and 32.12 mg kg⁻¹, respectively. Statistic analyses showed that, soil TSN concentrations were significantly different among the five sampling dates (Figure 2). However, the WSOC exhibited a weak positive correlation with soil TSN in alpine grassland ecosystems (r = 0.26, P = 0.35).

Relationship between WSOC and soil environmental factors

As indicated by Tao et al. (2000b) that soil properties and soil environmental conditions are the important factors

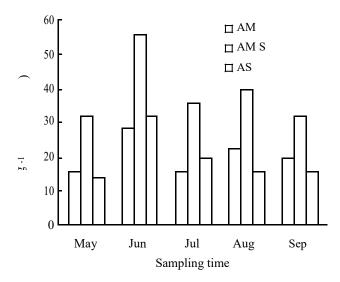


Figure 2. Seasonal patterns of soil total soluble nitrogen (TSN) at three contrasting alpine grassland ecosystems across the plant growing season. The generalized linear mixed model (GLMM) statistics are summarized with significant effects in italics for WSOC: Month $F_3 = 44.07$, P<0.001, site $F_2 = 171.35$, P<0.001, month×site $F_8 = 3.87$, P = 0.003.

influencing the concentration of WSOC. WSOC concentration of alpine grassland ecosystems was grossly negative relative to the soil temperature. The mean value of the three grassland sites decreased from 1.39 to 0.76 g kg⁻¹, with an average soil temperature of 9.57 and 11.47°C in May and June, respectively (Figure 1, Figure 3a). Decreased levels of WSOC with increasing soil temperature are attributed to its utilization as a microbial substrate. The soluble fraction of organic matter is the main energy substrate of soil and should therefore be utilized preferentially (Marschner and Bredow, 2002). As the soil temperature increases, soil microbial activity is enhanced leading to accelerated decomposition of organic matter and release of organic carbons (that is CO₂) into the atmosphere. This consequently causes a decline in soluble soil organic carbon (Marschner and Bredow, 2002; Wang et al., 2008).

We found that WSOC concentrations were also generally negatively correlated with soil moisture content based on data collected at five different time points (Figure 3b). The highest mean value across the growing season appeared in the AMS ecosystem with medium soil moisture at an average of 9.60% from May to September. The WSOC concentration of the AMS site was 1.60 and 1.49 times higher, respectively, compared to AM and AS. Additionally, the mean soil moisture content for AM and AS sites was 20.04 and 6.88%, respectively. Previous work on alpine ecosystems of Tibet plateau mostly focused on the temperature effect on soil carbon process (Kato et al., 2004; Xu et al., 2006; Zhang et al., 2010). Soil moisture is also an important factor that regulates the process of soil ecology in alpine semi-arid ecosystem. In this study, we explored the relationship between WSOC concentration and soil moisture content in alpine grassland ecosystem. The results show that more soluble organic carbon accumulated in the soil with moderate soil moisture content. Moreover, excess or lack of soil moisture is unfavorable for the accumulation of soil soluble organic carbon in semi-arid alpine grassland ecosystems.

Comparison between the three alpine grassland types

The type of grassland ecosystems can profoundly impact soil soluble organic carbon through the alteration of abiotic and biotic characteristics of soils and soil physical and chemical properties (Bobby et al., 2007; Roberts et al., 2009). Among the three alpine sites, the AMS site exhibited significantly higher WSOC concentration (1.04 g kg⁻¹) than the AM (0.65 g kg⁻¹) and AS (0.70 g kg⁻¹) sites from May to September. However, the total soil organic carbon contents were not statistically different among the three types of alpine grassland ecosystem (Table 1).

Therefore, the ratios of soil WSOC account for the total soil organic carbon content, were corresponding high in the AMS site. The amount of soil TSN in AMS sites was also significantly higher than the other two alpine sites, in which the mean values during the growing season of the AMS site were 1.86 and 1.99 times greater than the AM and AS sites, respectively. This is may be due to the AMS site showing significantly (P<0.05) greater content

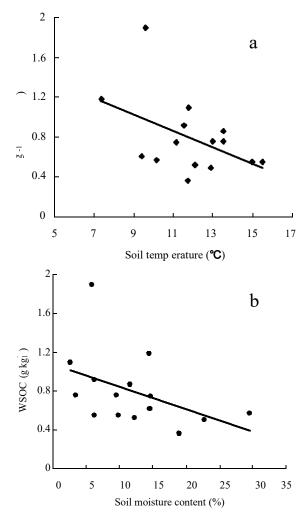


Figure 3. Relationship between water soluble organic carbon (WSOC) and soil temperature (a), soil moisture content (b).

of soil total nitrogen than that of the AM and the AS sites (Table 1). Statistical analyses showed that, soil WSOC and TSN concentrations were significantly different among the three alpine grassland types and their interaction with the five sampling dates.

ACKNOWLEDGEMENTS

This study is funded by the One Hundred Young Persons Project of the Institute of Mountain Hazards and Environment (SDSQB-2010-02), National Natural Science Foundation of China (41001177) and Knowledge Innovation Program of the Chinese Academy of Sciences (KZCX2-YW-QN31).

REFERENCES

Barbara S, Fabrizio A (2009). Biodegradability of soil water soluble

organic carbon extracted from seven different soils. J. Environ. Sci., 21: 641-646.

- Baumann F, He JS, Schmidt K, Hühn P, Scholten T (2009). Pedogenesis, permafrost, and soil moisture as controlling factors for soil nitrogen and carbon contents across the Tibetan Plateau. Glob. Change Biol., 15: 3001-3017.
- Bobby E, Hill PW, Farrar J, Jones DL (2007). Fast turnover of low molecular weight components of the dissolved organic carbon pool of temperate grassland field soils. Soil Biol. Biochem., 39: 827-835.
- Chen MM, Zhu YG, Su YH, Chen BD, Fu BJ, Marschner P (2007). Effects of soil moisture and plant interactions on the soil microbial community structure. Eur. J. Soil Biol., 43: 31-38.
- Dijkstra FA, Cheng W (2007). Moisture modulates rhizosphere effects on C decomposition in two different soil types. Soil Biol. Biochem., 39: 2264-2274.
- Embacher A, Zsolnay A, Gattinger A, Munch JC (2007). The dynamics of water extractable organic matter (WEOM) in common arable topsoils: I. Quantity, quality and function over three year period. Geoderma, 139: 11-22.
- Gao J, Tao S, Li BG (1999). Leaching kinetics of water soluble organic carbon (WSOC) from upland soil. Chemosphere, 39: 1771-1780.
- Gao QZ, Wan YF, Xu HM, Li Y, Jiangcun WZ, Borjigidai A (2009a). Alpine grassland degradation index and its response to recent climate variability in Northern Tibet, China. Quatern . Int.

doi:10.1016/j.quaint.2009.10.035.

- Gao QZ, Li Y, Wan YF, Jiangcun WZ, Qin XB, Wang BS (2009b). Significant achievements in protection and restoration of alpine grassland ecosystem in Northern Tibet, China. Restor. Ecol., 17: 320-323.
- Gao Q, Li Y, Wan Y, Qin X, Jiangcun W, Liu Y (2009c). Dynamics of alpine grassland NPP and its response to climate change in Northern Tibet. Clim. Change, 97: 515-528.
- Ghani A, Dexter M, Carran RA, Theobald PM (2007). Dissolved organic nitrogen and carbon in pastoral soils: the New Zealand experience. Eur. J. Soil Sci., 58: 832-843.
- Gregorich EG, Beare MH, Stoklas U, St-Georges P (2003). Biodegradability of soluble organic matter in maizecropped soils. Geoderma, 113: 237-252.
- Halvorson JJ, Gonzalez JM (2008). Tannic acid reduces recovery of water-soluble carbon and nitrogen from soil and affects the composition of Bradford-reactive soil protein. Soil Biol. Biochem., 40: 186-197.
- Herbauts J (1980). Direct evidence of water-soluble organic matter leaching in brown earths and slightly podzolized soils. Plant Soil, 54: 317-321.
- Hernández D, Fernández JM, Plaza C, Polo A (2007). Water-soluble organic matter and biological activity of a degraded soil amended with pig slurry. Sci. Total Environ., 378: 101-103.
- Huang WZ, Schoeau JJ (1998). Fluxes of water-soluble nitrogen and phosphorus in the forest floor and surface mineral soil of a boreal aspen stand. Geoderma, 81: 251-264.
- Kalbitz K, Schmerwitz J, Schwesig D, Matzner E (2003). Biodegradation of soil-derived dissolved organic matter as related to its properties. Geoderma, 113: 273-291.
- Karavanova EI, Belyanina LA, Stepanov AA (2007). Water-soluble organic matter and soil solution acidity in the main soil types of the central forest state biosphere reserve. Eurasian Soil Sci., 40: 493-504.
- Kato T, Tang Y, Gu S, Cui X, Hirota M, Du M, Li Y, Zhao X, Oikawa T (2004). Carbon dioxide exchange between the atmosphere and an alpine meadow ecosystem on the Qinghai–Tibetan Plateau, China. Agr. For. Meteorol., 124: 121-134.
- Liu GS (1996). Soil physical and chemical analysis & description of soil profiles. Chinese Standard Press, Beijing, China (in Chinese).
- Marschner B, Bredow A (2002). Temperature effects on release and ecologically relevant properties of dissolved organic carbon in sterilised and biologically active soil samples. Soil Biol. Biochem., 34: 459-466.
- Marschner B, Kalbitz K (2003). Controls of bioavailability and biodegradability of dissolved organic matters in soils. Geoderma, 113: 211-235.

- Montaño NM, García-Oliva F, Jaramillo VJ (2007). Dissolved organic carbon affects soil microbial activity and nitrogen dynamics in a Mexican tropical deciduous forest. Plant Soil, 295: 265-277.
- Ohno T, Fernandez IJ, Hiradate S, Shermann JF (2007). Effects of soil acidification and forest type on water soluble soil organic matter properties. Geoderma, 140: 176-187.
- Roberts P, Newsham KK, Bardgett RD, Farrar JF, Jones D (2009). Vegetation cover regulates the quantity, quality and temporal dynamics of dissolved organic carbon and nitrogen in Antarctic soils. Polar Biol., 32: 999-1008.
- Roux-Michollet D, Dudal Y, Jocteur-Monrozier L, Czarnes S (2010). Steam treatment of surface soil: How does it affect water-soluble organic matter, C mineralization, and bacterial community composition? Biol. Fert. Soils, 46: 607-616.
- Schnabel RR, Dell CJ, Shaffer JA (2002). Filter, inoculum and time effects on measurements of biodegradable water soluble organic carbon in soil. Soil Biol. Biochem., 34: 737-739.
- Shamrikova EV, Ryazanov MA, Vanchikova EV (2006). Acid–base properties of water-soluble organic matter of forest soils, studied by the p*K*-spectroscopy method. Chemosphere, 65: 1426-1431.
- Sparling G, Vojvodić-Vuković M, Schipper LA (1998). Hot-water-soluble C as a simple measure of labile soil organic matter: The relationship with microbial biomass C. Soil Biol. Biochem., 30: 1469-1472.
- Tao S, Lin B (2000a). Water soluble organic carbon and its measurement in soil and sediment. Water Res., 34: 1751-1755.
- Tao S, Lin B, Liu X, Cao J (2000b). Release kinetics of water soluble organic carbon (WSOC) from river sediment and wetland Soil. Water, Air, Soil Poll., 118: 407-418.
- Wang W, Yang Y, Chen G, Guo J, Qian W (2008). Profile distribution and seasonal variation of soil dissolved organic carbon in natural *Castanopsis fabric* forest in subtropical China. Chinese J. Ecol., 27: 924-928 (in Chinese).
- Xu L, Zhang X, Shi P, Yu G, Sun X (2006). Characteristics of net ecosystem carbon dioxide exchange (NEE) from August to October of alpine meadow on the Tibetan Plateau, China. Front. Biol. China, 4: 418-422.
- Zhang KJ, Cai JX, Zhang YX, Zhao TP (2006). Eclogites from central Qiangtang, northern Tibet (China) and tectonic implications. Earth Planet. Sci. Lett., 245: 722-729.
- Zhang Q, He J, Lu Y, Li L, Xiao J, Luo T (2010). Carbon dynamics of terrestrial ecosystems on the Tibetan Plateau during the 20th century: an analysis with a process-based biogeochemical model. Glob. Ecol. Biogeogr., 19: 649-662.